Varieties of Export-Oriented Entrepreneurship in Asia

Siri Terjesen *
Kelley School of Business, Indiana University,
1309 E. 10th St., Bloomington, Indiana 47405

Research Fellow, Max Planck Institute of Economics, Group: Entrepreneurship, Growth & Public Policy, Kahlaische Straße 10, D-07745 Jena, Germany Tel: +1-812-855-2769; E-mail: siriterjesen@yahoo.com

Jolanda Hessels

EIM Business and Policy Research, Italiëlaan 33, PO Box 7001, 2701 AA, Zoetermeer, The Netherlands; E-mail: <u>jolandahessels@yahoo.com</u>; Tel: +31-643033060

* Both authors contributed equally. Please address correspondence to this author.

Under revision at *Asia Pacific Journal of Management* (Special Issue: Varieties of Capitalism)

Abstract

This paper explores differences in the proportion of export-oriented early-stage entrepreneurial activity in twelve Asian countries. Drawing on varieties of capitalism theory, we find that Asian countries with high quality institutions are more likely to have higher proportions of young export-oriented firms. However, analysis on a 52 country data set indicates that Asian countries have significantly fewer young export-oriented firms than do non-Asian countries. Furthermore, the multi-country study reveals that countries with higher proportions of export-oriented entrepreneurial activity tend to have flexible industrial relations, high quality vocational training, and confrontational labor-employer relations, however the proportion of export-oriented new ventures is not related to the quality of corporate governance and inter-firm relations.

Acknowledgments: We appreciate developmental feedback from the three special issue editors, two anonymous reviewers, and participants at the APJM Varieties of Capitalism conference and the Queensland University of Technology Entrepreneurship bootcamp.

Introduction

Entrepreneurship, the "creation of new organizations" (Gartner, 1988:26), is a major engine of economic growth in developed and developing economies (Acs & Audretsch, 2000; Schumpeter, 1934), including in Asia (Dana, 2007; Hawkins, 1993). Entrepreneurs introduce innovations which are valued in their home countries and abroad. Around the world, local, regional and national governments have taken steps to stimulate the establishment of new firms and the growth of existing firms (Storey & Tether, 1998; OECD, 2003). In particular, governments are interested in facilitating the development of locally-based firms that will export overseas. Exports aid the growth of both firms (Lu & Beamish, 2001) and their home countries' economies by improving a nation's foreign exchange reserves, developing national industry and creating employment (Girma, Greenaway & Kneller, 2004). Traditionally, most exporting was undertaken by large multinational enterprises; however an increasing number of early-stage firms achieve foreign market sales (Rugman & Wright, 1999). Asia is often noted for its strong potential (Economist, 2006; Knowledge@Wharton, 2007), but disappointing progress (Carney & Gedailovic, 2000; Economist, 2006).

The emerging academic literature focuses on firm or founder-level explanations for international new venture activity and has mostly overlooked the role of institutions (Yeung, 2002). The composition and quality of institutions impact entrepreneurial activity (Reynolds, Bygrave & Autio, 2004), including the growth expectations of new ventures

(Autio & Acs, 2008; Bowen & De Clercq, 2008) and the availability of informal venture capital (Szerb, Terjesen & Rappai, 2007).¹

The present exploratory study is guided by the following research question: How are institutional structures related to the proportion of export-oriented, early-stage entrepreneurial activity in twelve Asian countries? In particular, we are interested in the role of five institutional spheres identified by Hall and Soskice (2001): industrial relations, vocational training and education, corporate governance, inter-firm relations and employee relations. Our research makes several contributions. First, we answer calls for comparative, theory-based research in international entrepreneurship (Baker et al. 2005) and the integration of political economy perspectives (Carney, 2004; Whitley, 1999) by developing a varieties of capitalism approach to investigate the relationship between national-level institutions and export-oriented entrepreneurial activity. The VOC perspective assumes that national governments shape institutions which in turn structure economic activity, set behavioral norms, expectations and strategies (Hall & Soskice, 2001: 9), including internationalization (Whitley, 1998). Also, as extant VOC research focuses on established firms operating in developed economies in North America and Europe (e.g. Whitley, 1999; Hall & Soskice, 2001), our study answers calls for the extension of VOC to developed and developing countries in Asia (Haggard, 2004). Furthermore, we make a comparative study of institutional structures in 51 countries, including twelve Asian countries and offer implications for theory, practice and policy.

¹ For example, Autio and Acs (2008) find that country level variables, such as IPR protection, moderate the extent to which individuals will exploit human capital and financial capital in new ventures.

There are several motivations for using Asia as a field for examining the relationship between institutions and international entrepreneurship. First, Asian countries are characterized by great heterogeneity across institutional structures (Hamilton and Biggart, 1988; Lim, 1996) which play a major role in shaping the region's business systems and economic growth (e.g. Carney, 2004; Haggard, 2004). Asian institutional structures are closely intertwined and mutually reinforcing (Kuruvilla, 1998), but changing rapidly (Clarke, Lee & Li, 2004). For example, following independence, former colonies such as India and Malaysia established trade unions and arbitrating bodies to eliminate wage competition, promote labor cooperation and promote economic development (Frenkel & Kuruvilla, 2002). Furthermore, the role of institutions in enabling the growth of new firms in Asia is increasingly acknowledged. For example, some South Asian economies established NASDAQ-inspired stock exchange markets to support new and small growthoriented ventures (Carney & Gedajlovic, 2000). The Asian region's ability to generate fast-growing, globally-oriented, often technology-intensive firms is critical to its performance on the world stage and continued economic development. Furthermore, many Asian countries are "emerging" economies which offer a natural experiment for research (Peng, 2003) and where export-oriented entrepreneurship significantly contributes to economic growth (Hessels & van Stel, 2007).

Theoretical Background

Varieties of Capitalism Theory

Varieties of Capitalism (VOC) theory examines the role of institutions in shaping firm behavior. We follow Hall and Soskice (2001:9) and North (1990:3) in defining institutions as "a set of rules, formal or informal, that actors generally follow, whether for normative,

cognitive, or material reasons" and organizations as "durable entities with formally recognized members, whose rules also contribute to the institutions of the political economy." Bridging business policy and strategy and political economy approaches, the VOC approach assumes that the nation-state shapes the most critical institutions and national-level differences in these institutions affect the structure of firms². Institutions enable the exchange of information, monitoring of behavior and sanction non-cooperative behavior and as such, set norms or attitudes about proper behavior (e.g. 'rules of the game') and provide actors with resources and strategic capacities that they otherwise would not have attained. Institutions can be mutually reinforcing and there are sets of institutional complementarities.

A key assumption of the VOC approach is that national economies organize themselves differently, but can result in similar levels of economic performance or firm behavior. Thus, within the VOC approach, one system is not necessarily regarded as better than another. Each economy develops specific capacities for coordination which condition the actions that its firms and governments will undertake.³

_

² Other scholars have advanced VOC perspectives including Whitley (1999) and Streeck and Yamamura (2001), however we focus on the framework laid out in Hall and Soskice (2001). Bowen and De Clercq (2008) test Whitley's national business systems theory on high growth entrepreneurship.

⁽²⁰⁰⁸⁾ test Whitley's national business systems theory on high growth entrepreneurship.

3 VOC perspectives frequently examine political economies in terms of their spectrum from liberal market economies (LMEs) to coordinated market economies (CMEs). Firms in LMEs tend to coordinate their activities in hierarchies or through competitive market arrangements. Asian LMEs include Australia and New Zealand. In contrast, firms operating in CMEs rely upon non-market relations that generally include relational or incomplete contracting. CMEs include Japan and Korea. The distinction between CME and LME modes confers particular institutional advantages, for example leading to radical innovations in LMEs and incremental innovations in CMEs (Hall and Soskice, 2001). The LME-CME strand of analysis is criticized for its binary assessment of the nature of capitalism (Whitley, 1999) and for its inability to predict technological innovation (Taylor, 2004) which is associated with export-oriented entrepreneurial activity (Autio, 2007). Furthermore, the VOC approach has been criticized for not having enough variety (Allen, 2004) and not considering changes in institutions (Hall and Thelen, 2005). Many developing Asian economies have yet to adapt one system or the other and may develop unique hybrid approaches (Ritchie,

Furthermore, the structure of the business environment does not result directly from the formal institutions. Rather, VOC views the political economy as populated by a variety of actors who seek to advance their interests in interactions with others (Hall & Soskice, 2001). Firms are at the centre of the analysis of corporate capitalism and VOC examines firms' relationships with internal and external stakeholders. There are multiple sets of equilibria that could exist and the structure depends on the iterative actions of actors in the environment. Extant VOC theory describes the impact of institutions on 'the firm' which is generally considered by large and well-established. Furthermore, the only economies classified in most accounts of VOC are OECD nations with time-honoured multinational firms. National economies around the world are, however, populated by a mixture of firms of all sizes and ages which interact. For example, new ventures will often use established multinational firms' supply chains to diffuse their innovations (Acs & Terjesen, 2007). In this paper, we extend VOC theory to explore how national institutions might structure export-oriented entrepreneurial activity among early stage firms. This approach requires revisiting some of the central assumptions of VOC theory which were directed to large, established firms and examining these in the context of new (and often small) ventures.

Institutional influences on export-oriented entrepreneurial activity

Institutional theory is concerned with the process by which structures become established as authoritative guidelines for social behaviour and, at the macro level, how these environments affect organizational forms and processes. Institutional theory has been

2007). Our study does not consider the classification of countries by LME or CME, although we do speak to the extent of coordination in markets.

interpreted and applied in a range of fields, from sociology (here a tendency to focus on normative elements) to economics (regulative elements) (Scott, 2004). As articulated above, the present study is based on Hall and Soskice's (2001) VOC approach to institutional theory.

A growing body of entrepreneurship literature explores the role of formal and informal institutions in facilitating entrepreneurship, often focusing on how institutions enable varying degrees of capital accumulation which promote investment and growth in entrepreneurial activities. In one of the seminal works, Baumol (1990) highlights how the presence of innovation and corruption result in different levels of productive, unproductive and destructive entrepreneurship. Subsequent scholars have shown that entrepreneurial activity rates are impacted by national government differences in taxation, registration and incorporation rates, financial and educational capital (Autio & Acs, 2008; Bowen & De Clercq, 2008) and informal or "soft" institutions such as culture (Davidsson, 1995; Elam & Terjesen, 2007). In the introduction of *The Architecture of Markets*, Fligstein (2002: 3-4) summarizes the role of internal organization and external environment relationships in facilitating entrepreneurial entry.

"Opportunistic entrepreneurs find a new market for some good or service. This new market often results from a technological breakthrough. Then, others see the opportunity to enter the same market. This creates competition that forces producers to make products more efficiently and at lower cost... the story is partial at best... Moreover, firms operate against an extensive backdrop of common understandings, rules and laws. These are most often supplied by

governments. One cannot overestimate the importance of governments to modern markets. Without stable, more or less non-rent-seeking states, modern production markets would not exist... Competition and technological change are themselves defined by market actors and governments over time. These forces are not exogenous to market society, but endogenous to these social relations."

Taken together, extant research indicates institutions impact entrepreneurship but this impact varies with the many measures of institutions and of entrepreneurial activity. For example, McMullen et al (2008) report that opportunity-motivated entrepreneurial activity is associated with property rights and necessity-motivated entrepreneurial activity is related to fiscal and monetary freedoms. The lack of consistent definitions and measures of institutions and entrepreneurship, coupled with a lack of theory and a multitude of countries under study, suggest the need for a more careful and theoretical approach to examining linkages.

Building on VOC, we argue that there are multiple ways in which institutions impact entrepreneurial firms' export orientation. In general, the differing structures of national institutions are reflected in two components: (1) the quantity and quality of exportoriented entrepreneurial opportunities present in the environment and, if such opportunities exist, (2) the ability of local entrepreneurs to take advantage of these.⁴

⁴ Institutional theory is relevant in explaining entrepreneurs' decisions of whether or not to export (Hessels & Terjesen, 2009).

New firms are particularly susceptible to institutional environments and adopt practices which reflect their environments (Carney & Gedajlovic, 2003). In order to export their new goods and services, new ventures rely on a resource advantage such as the possession of specific know-how, a proprietary technology or specific management capabilities (Autio, Sapienza & Almeida, 2000). While many of these resources may be embedded in the entrepreneur or firm, new ventures rely strongly on input from other economic actors in order to acquire and retain such a specific advantage. Compared to established firms, new ventures are more likely to have knowledge provided by external actors as an important element in the knowledge production function (Acs & Audretsch, 2000). Based on the approach outlined above, we believe that national institutions play an important facilitating role in providing new ventures with certain capacities that increase their likelihood of exporting. Furthermore, for new ventures, export activity entails high levels of risk due to liabilities of smallness, newness and foreignness. Thus entrepreneurs must be willing and prepared to take such risks, and certain sets of institutions may diminish or increase these risks.

Asian Context: Entrepreneurial Activity, Economic Growth & Export Orientation

In studies of management and firm behavior, it is important to consider context (Johns, 2006), including national environments such as those found in Asia (Meyer, 2006; Yang & Terjesen, 2007). Asia is a heterogeneous region, with countries varying widely in their levels of entrepreneurial activity, economic growth and export orientation. For example, as measured by Gross Domestic Product (GDP) per capita, Japan, Singapore, and Australia are quite wealthy while India, Indonesia, and the Philippines are comparatively

poor. (See Dana, 2007, for an historical overview of the sociocultural and political economic context of entrepreneurship in Asia.)

There are, however, several common denominators among Asian countries, First, since the 1960s, Asian countries have experienced rapid, mostly government-led industrialization. Second, from mid-1997, Asian countries encountered varying degrees of an economic crisis, including the contracting of export markets and the devaluation of currency (Carney & Gedajlovic, 2000). The crisis prompted calls for Asian governments to increase investments in human capital and technology and to build structures which support the pursuit of high-growth entrepreneurial opportunities; however much of the region is still characterized by under-developed institutions (Carney & Gedajlovic, 2000). Furthermore, the Asian region has deeply-embedded strategic and structural persistence, employing the same strategies in the same industries since initial industrialization. Asian countries are also characterized by low levels of cooperation and trust among government bureaucrats and entrepreneurs and high numbers of small firms (Dana, 2007) and familial capitalism (Steier, 2008/9). Established Asian firms, particularly family business groups, are burdened by extensive administrative heritage and are not always able to seize new opportunities in the post-Cold War and post-colonial eras (Carney & Gedajlovic, 2003; Ahlstrom et al., 2004). In contrast, new firms may be able to take advantage of these opportunities, including the possibility to sell to customers offshore. An increasing number of Asians acquire university education and business experience overseas before returning home to establish export-oriented businesses (Ahlstrom et al., 2004). For example, Asian employees gain experience domestically, in the local offices of foreign MNEs and then leave to establish their own firms which engage in business overseas

(Terjesen, O'Gorman & Acs, 2008). Export-oriented entrepreneurial efforts are often highly innovation-intensive and tend to have higher growth expectations (Autio, 2007) which can further develop a nation's economic environment, a relationship explored in the next section.

Entrepreneurial Activity and Economic Growth

A major stream of entrepreneurship research concerns the relationship between entrepreneurial activity levels and economic development. Several scholars suggest that the relationship between entrepreneurship and economic development is U-shaped (e.g. Wennekers & Thurik, 1999). That is, entrepreneurial activity levels tend to be higher in countries with very high and very low levels of GDP per capita. Take, for example, the Philippines or Indonesia, where rates of early-stage entrepreneurship (mostly driven by necessity-based entrepreneurship) are among the highest in the world yet the GDP per capita is less than \$5,000. In contrast, Australia has one of the highest levels of both GDP per capita (\$32,000) and entrepreneurial activity (11.9%), which is largely opportunitybased. In modeling this curve, Wennekers and Thurik (1999) assume that a modest number of innovative entrepreneurs can be found among the self-employed and that this number depends upon historical, institutional and structural factors. Relatedly, a core assumption of the Comparative Discovery, Evaluation and Exploitation (CDEE) international entrepreneurship framework (Baker et al., 2005) is that a country's institutional context influences the type of opportunities available and the individuals who will discover, evaluate and exploit them. Figure 1 depicts the relationship between entrepreneurial activity and economic development in 42 countries, including twelve Asian countries.

* Insert Figure 1 about here *

As shown in Figure 1, low income countries such as the Philippines, Indonesia, China and Thailand have some of the highest rates of entrepreneurial activity in the world. Economists interpret the U-shaped curve to suggest that extensive entrepreneurial efforts by indigenous populations in poor countries may not actually enhance those countries' economic development (Autio, 2007). Rather, economic development gains can only be realized from entrepreneurship which is innovative and spills over from the knowledge-based assets of large firms. Indeed, over the last three decades, OECD countries have gradually transitioned from 'managed economies' dominated by large companies with mass production, differentiated products and massive economies of scale to 'entrepreneurial economies' characterized by smaller firms which rely heavily upon knowledge, initiative and flexibility (Acs & Audretsch, 2000)⁵. Figure 2 depicts the relationship between GDP per capita and export-oriented entrepreneurship in the same countries. As seen in Figure 2, countries with higher levels of development are more likely to have export-focused start-ups, although the direction of causality is not tested.

* Insert Figure 2 about here *

Export-oriented entrepreneurial activity in Asia

-

⁵ For example, Ireland's economic development is partly driven by new firms started from knowledge spillovers from large multinational firms' knowledge-intensive activities (Acs, O'Gorman, Szerb & Terjesen, 2007).

To compete in a global world, Asian countries must be able to develop and sustain locally-created, innovation-intensive firms. As shown, countries with high levels of overall entrepreneurial activity often do not have high levels of export-intensive activity. Note the stark differences between Figures 1 and 2 in terms of the scope of all entrepreneurial activity and that which is export-oriented. For example, Japan has 3% entrepreneurial activity but about 68% export-oriented entrepreneurial activity. In our sample, the relationship between export-oriented entrepreneurial activity and economic development is quite linear. For example, New Zealand's GDP is approximately \$52,000 and 67% of New Zealand early-stage entrepreneurial firms seek foreign markets while the Philippines has a GDP of \$5,000 (10% of New Zealand) and only 15% of early-stage entrepreneurs have international markets (about 21% of New Zealand's total). (See Figure 2.) Countries with relatively high levels of GDP per capita are more likely than low income countries to have early-stage firms with a focus on exports.

From a strategy perspective, firms are actors that seek to develop resources into distinctive competencies and sustainable dynamic capabilities in order to produce and market goods (and services) profitably. To be able to export, firms must engage in value-added activities- that is be able to produce goods and services which are valued by foreign customers and at a profitable margin. Thus, firms must possess an efficient internal organization as well as a coordinated set of effective external relationships. For new firms, the transaction costs of doing business overseas are greater than in domestic markets

(Zacharakis, 1997)⁶. Another critical consideration is that firms with high expectations for

growth and exports are often started by entrepreneurs who had secure job prospects

elsewhere, but decided to pursue more risky entrepreneurial endeavors (Acs & Audretsch,

2000). We now explore the relationship between five sets of varieties of capitalism

institutions and export-oriented entrepreneurial activity.

Varieties of Capitalism: Institutions

Industrial relations

Firms must be able to recruit, organize and retain a labor force. Employees' efforts are

compensated with salary and benefits. Wage compensation structures can vary along a

spectrum from set by the state (centralized bargaining process involving employer

federations and unions) or left flexible at the discretion of firm managers and employees.

The impact of wage compensation structures on the creation of new ventures is not clear.

however several possible directions can be entertained. This is because export-oriented

ventures frequently require a range of talent from low-skilled workers to highly-skilled

workers in top management team leadership who are all impacted by wage compensation

institutions.

In terms of unskilled labor, strong unions and collective wage bargaining in some regions,

especially in Europe, can raise the wages, especially of low-skilled labor, to levels which

firms may be unable to meet. This effect may be particularly strong for nascent

entrepreneurs and new ventures attempting to establish themselves. High unemployment

⁶ In additional to exporting, other means of new and incumbent firms' international entrepreneurship include licensing, franchising and foreign direct investment (FDI), however these entry modes are outside the scope of this study.

14

rates, especially in Europe, are often attributed to wage compensation institutions. The unemployed may seek other ways to enter the labor market, including entrepreneurship, although their ventures may not necessarily be export-oriented. Collective bargaining is prevalent in other regions, however these salaries may be kept lower, better enabling firms to hire and retain a workforce. As export-oriented manufacturing sectors frequently rely upon low wages and high levels of control, agreements that set wages at achievable rates may lead to greater numbers of export-oriented ventures.

In contrast, countries can employ flexible wage compensation structures, enabling firms to tie individual compensation to productivity. An extensive body of management and economics research highlights this relationship: employees who are compensated for their productivity have a higher incentive and are more likely to be productive. Thus firms can reward and incentivize value-added activities by employees, including the creation of goods and services for overseas markets. More importantly, when business owners have more freedom to set wages, they can adjust wages according to different competitive environments which may also be important for enabling exports. However, some employees may not feel that they are properly compensated and may leave to establish their own firms (Acs & Audretsch, 2000), which can vary in export orientation. Although the relationship between industrial relations and entrepreneurial activity rates is not clear cut, it is an important consideration, including for export-oriented new ventures.

Vocational training and education

A second major institutional sphere concerns the quality and quantity of vocational education and training. Firms derive their firm-specific, knowledge-based resources from

the institutional environment and must be able to access a suitably-skilled work force. Furthermore, a country's structure of education shapes attitudes towards work (Whitley, 1999; Redding, 2005).

Some countries enjoy an abundance of certain skill sets which can provide a comparative advantage for their national firms. For example, quality math and science skills facilitate the development of engineering and innovation (McAteer, 2007). Higher levels of education are reflected in greater quantities of knowledge capital and are likely to be positively related to the propensity to create products and services which can be exported. At the individual level, education is a key aspect of an entrepreneur's human capital and entrepreneurs who have higher levels of education are more likely to identify opportunities (Davidsson & Honig, 2003) and have ambitions to grow their firms (Autio, 2007).

Other countries have very limited sets of human capital from which to draw from. Firms in these environments are constrained by this pool in terms of the goods and services it is possible to produce, including those for export. Firms that can access only limited resources in their environment are more likely to stay local in scope (Carney, 1998).

Corporate governance

The third institutional sphere, corporate governance, captures the ability of firms to access finance and of investors to capture returns on their investment (Hall & Soskice, 2001) through the organization of corporate boards. Again, countries vary in the extent to which

corporate governance institutions are held accountable which can impact entrepreneurial activity, including export orientation.

Highly efficacious corporate governance systems that consider the interests of various shareholders and have a culture of openness and disclosure of business information are more likely to attract potential investors. Firms with good corporate governance also yield higher valuations and returns, grow faster and, again, attract more investors. The firm managers can acquire knowledge from board members, stimulating a climate of openness and learning from other actors. Good corporate governance generates investors' goodwill and confidence, including future financing for the venture's international activities. Firms seeking innovation-based growth must be able to access patient capital in order to acquire strategic assets (Acs & Audretsch, 2000; Carney & Gedajlovic, 2000). Finance structures for acquiring and developing intangible assets (often required for international activities) are more complex, in part due to the limited collaterability of these assets.

In contrast, lower quality corporate governance systems can serve as a hindrance for firms. For example, countries and firms with less accountable corporate governance systems may be unable to attract capital at home or abroad. Corporate governance is particularly salient to Asia as traditionally Asian countries were characterized by personalized and relational corporate governance systems (La Porta, Lopez de Silanes & Shleifer, 1999) which did not formalize accountability and responsibility. Corporate governance systems have been held partly to blame for the financial crisis (Carney & Gedajlovic, 2000). Many Asian entrepreneurs have resisted demands to include outsiders on their boards (Ahlstrom et al., 2004). Furthermore, Asia has a large bank sector; however banks are often ill-equipped to

provide debt to new and small firms, particularly those pursuing high risk ventures (Carney & Gedajlovic, 2000), as export-oriented ventures often are.

Inter-firm relations

Inter-firm relations constitute a fourth institutional sphere. New firms must be able to develop networks in both professional (e.g. other entrepreneurs, managers at key suppliers and buyers) and political (e.g. government officials) spheres. The ability to develop and the quality of these networks depends, in part, on the level of corruption in a country. Again, countries vary- some countries have transparent business systems which enable fair bidding on contracts, limit bribery and corruption and protect property rights. Other countries' business systems are characterized by high levels of organized crime, corrupt judiciary processes and other fraudulent systems.

Countries with high levels of corruption are generally associated with low levels of productivity and innovation. This is due, in part, to entrepreneurs' perceived inability to appropriate returns from their hard work. New ventures are particularly susceptible to the loss of intellectual property rights, especially when facing more established domestic multinationals and the domestic offices of foreign firms. Entrepreneurs operating in highly corrupt countries may decide not to start a venture due to these concerns and also that they may feel that they have more alternatives to utilizing their capital.

In contrast, countries with more transparent business systems often provide entrepreneurs with a range of achievable, merit-based business opportunities, including international opportunities.

Employee relations

A final institutional pillar concerns the coordination problems with a firm's employees,

focusing on the cooperative nature of employee relations. Management structures and

processes are derived from the institutional environment (Hamilton & Biggart, 1988).

Employees with more freedom to access and implement new ideas are more likely to

exploit new opportunities (Acs & Audretsch, 2000). Cooperative employee relations

regimes may also stimulate export-oriented new ventures as a skilled and proactive

(entrepreneurial) labor force is more enabled to establish export-oriented firms.

Asian firms are characterized by strict control of decisions and information flow

(Ahlstrom et al., 2004) which may be due to the limited supply of skilled middle managers.

Such a structure inhibits creativity and may make it difficult for firm managers to work

with younger, highly educated foreigners. Strict hierarchical environments may also

inhibit the ability of entrepreneurs to innovate and to learn from other economic actors,

and consequently may hamper their export opportunities.

Taken together, these five institutional pillars are expected to influence the prevalence and

type of entrepreneurial activity.

Data and Methodology

Data

19

Data are derived from the 2006 and 2007 Global Entrepreneurship Monitor (GEM) survey of entrepreneurial activity and the Global Competitiveness Report 2005-2006 (GCR) of the World Economic Forum (WEF).

GEM was initiated in 1999 and has been expanded to over fifty national teams. The goals of the project are to measure differences in levels of entrepreneurial activity among countries, uncover factors that lead to appropriate entrepreneurship levels and suggest policies to enhance entrepreneurship. Each year GEM surveys, by telephone or door-to-door, representative population samples of between 1,000 and 42,000 individuals in each of approximately 40 countries. The annual surveys are gathered between May and August, and the data is weighted to reflect the population (by age, gender, education, etc.) and harmonized with the other countries. GEM is widely acknowledged to be the best source of comparative entrepreneurship data in the world (Shorrock, 2008) and has been utilized in studies published in leading journals (e.g. Bowen & De Clercq, 2008).

The principle GEM measure is Total early-stage Entrepreneurial Activity (TEA). TEA captures the percentage of the adult (aged 18-64) population that is actively involved in entrepreneurship in two populations: nascent entrepreneurs and young business owners. Nascent entrepreneurs are individuals who have, during the last past 12 months, taken tangible action to start a new business, would personally own all or part of the new firm, would actively participate in the day-to-day management of the new firm and has not yet paid salaries for anyone for more than three months. Young business owners are defined as individuals who are currently actively managing a new firm, personally own all or part of the new firm and the firms in question is not more than 42 months old. In some cases,

an individual may report both nascent and young business ownership activity, however this individual will only be counted once towards the TEA percentage in the adult population. TEA indices have high validity and reliability (Reynolds et al, 2005).

Within TEA, the present study is concerned with harmonized GEM measures for export orientation and utilizes two measures. First, early stage export orientation is defined as the percentage of entrepreneurs within TEA who report that at least 1% of their customers lives overseas. Overall, according to the GEM measure, about half of the start-ups around the world expect to export. In our full country sample, across all countries, an 46% of TEA entrepreneurs are at least 1% export-oriented. Second, we incorporate a measure of substantial export orientation which includes the percentage of entrepreneurs within TEA who report that at least 26% of their customers live abroad. Substantial export is more rare, averaging only 17% of TEA in our full sample.

We include data from the following countries: Argentina, Austria, Australia, Belgium, Brazil, Canada, Chile, China, Colombia, Croatia, Czech Republic, Denmark, Dominican Republic, Finland, France, Germany, Greece, Hong Kong, Hungary, Iceland, India, Indonesia, Ireland, Israel, Italy, Jamaica, Japan, Kazakhstan, Latvia, Malaysia, Mexico, Netherlands, Norway, Peru, Philippines, Portugal, Romania, Singapore, Slovenia, South Africa, Spain, Sweden, Switzerland, Thailand, Turkey, United Arab Emirates, United Kingdom, United States, Uruguay, Venezuela, and former Yugoslavia. (See Reynolds et al (2005) for an extensive overview of GEM methodology and data and Levie and Autio (2008) for a theoretical grounding and test of the GEM model.)

As GEM measures are best used in combination with other data (e.g. Davidsson, 2004), we incorporate data from the Global Competitiveness Report (GCR) of the World Economic Forum (WEF) as independent variables and controls. As the economic environment can impact entrepreneurial activity and new ventures export orientation across countries (De Clercq, Hessels & van Stel, 2008; Wennekers & Thurik, 1999), we include the following controls: GDP per capita, real exchange rate, inflation rate and prevalence of trade barriers. Furthermore, given the impact of the technological environment on entrepreneurship (Acs & Audretsch, 2000), we include controls for FDI and technology transfer, prevalence of foreign technology licensing and firm-level technology absorption. We include dummies to capture year and Asian country. Table 1 provides an overview of our dependent, independent (the five institutional spheres) and control variables. Table 2 presents the levels of TEA and export-oriented TEA within the twelve Asian countries.

* Insert Table 1 about here *

* Insert Table 2 about here *

Methodology

We employ two empirical exercises. First, as our study is comparative, we graphically depict the relationship among the GEM substantial export rates and the five institutional spheres for each of the twelve Asian countries using a spider plot.⁷

⁷ Graphical depiction of VOC is consistent with earlier work by Hall and Soskice (2001) and others.

Our second test is a regression analysis with the dependent variables being GEM export orientation data from all countries. As noted above, GEM "export rate" is the percentage of early stage entrepreneurs who have indicated that at least one percent of their customers live abroad. GEM "Substantial export rate" denotes the percentage of early-stage entrepreneurs for whom more than a quarter of their customers live abroad. Since not all countries participated in both 2006 and 2007, the dataset is an unbalanced panel containing 83 observations.

Results

Asian Countries: Spider plot of five institutional spheres

Figure 3 shows the vast heterogeneity across countries in terms of substantial export orientation and the five institutional spheres. The following four Asian countries' unique institutional environments are highlighted: Australia, Japan, Philippines, and Singapore.

* Insert Figure 3 about here *

Results: Regression on all Countries

Thus far, we employ simple descriptive statistics of the relationship among the five institutional spheres and new venture exports. It is necessary to examine whether these relationships will hold when incorporating other VOC variables. To do so, we carry out regression analyses. Table 3 shows the correlations among variables in the regression analyses for our 83 observations. As seen in Table 3, some relationships between independent variables are correlated above .5, raising concerns about multicollinearity. However, multicollinearity tests using variance inflation factors (VIFs) indicate that

multicollinearity is not a concern in our regression models since VIFs are well below 10 (the highest VIF observed is 4.307).

* Insert Table 3 about here *

Hierarchical regression results are presented in Table 4. Model 1 reports results when only control variables are included with export as the dependent variable and model 3 reports results when only controls are included with substantial export as the dependent variable. Model 2 and model 4 report results with the inclusion of the VOC variables. The results reveal that there is a substantial increase in model fit in model 2 (as compared to model 1) and in model 4 (as compared to model 3) when the VOC variables are included.

* Insert Table 4 about here *

With respect to the control variables, model 1 of Table 4 reveals that a higher level of GDP per capita is associated with higher proportions of early-stage ventures with an export focus, whereas model 3 indicates that a lower prevalence of trade barriers is significantly positively related to a substantial export orientation, but has no impact on the general export rate (and this holds in model 4 when the VOC variables are included). When all variables are included (in model 2 and model 4) then both GDP per capita and the prevalence of foreign technology licensing relate positively to both export and substantial export.

The results in model 2 and model 4 also show a significant negative association between the Asian country dummy and both dependent variables: export and substantial export rates. This finding provides empirical support to the notion that compared to non-Asian countries, Asian countries' early-stage ventures are significantly less likely to export (p<0.01).

With regard to our VOC institutions (see model 2 and model 4 of Table 4), we find the following results:

First, surprisingly, cooperative employee relations are negatively related to export orientation, although the relationship is non-significant in case of substantial export. When we include an interaction term between the Asian country dummy and our variable for employee relations, the result for Asian countries does not deviate from this overall pattern. (We do not report this or other interactions in the paper.)

Second, flexible industrial relations are significantly positive related to export and to substantial export orientation (p<0.01). When we include interaction terms of the Asian country dummy with our indicators for industrial relations and for vocational education and training, we find that this term is not significant, indicating that results for Asia are in accordance with the pattern for all countries.

Third, and also in accordance with the spider plot for Asia (Figure 3), we find that quality vocational education and training is also significantly positive, both for export orientation

(p<0.01) and substantial export (p<0.05) orientation. This is in line with the overall pattern that we observe for Asian countries.

Fourth, the institution of quality corporate governance, as measured by efficacy of corporate boards, is negatively associated with export though not significant. Thus, while we would expect a positive relationship between the quality of corporate governance and export based on the spider plot of the Asian countries, this pattern is not confirmed when all VOC variables, controls and countries are included in the analysis. We also employed an interaction term between the Asian country dummy and corporate governance to investigate whether results for Asia deviate from those of other countries (not reported in the table), but do not find any indication that this is the case.

Fifth, for the inter-firm (public) institutions index, we find no significant relationship with our dependent variables. Thus, from the Asian countries' spider plot, we expected a positive relationship between the quality of public institutions and export orientation, but this relationship does not hold when the other VOC variables, control variables and all countries are included in the analysis. Again, we included an interaction term between the Asian country dummy and the public institution index (not reported) to see whether the pattern for Asian countries deviates from this general pattern, but we do not find any evidence of this.

In sum, based on the regressions with the inclusion of several control variables and in which we include all VOC variables simultaneously, we find that the new venture export is significantly predicted by institutions related to quality industrial relations and vocational education and training, and by confrontational labor-employer relations (no impact on substantial export). However, the proportion of new venture exporters is not impacted by corporate governance and by the overall quality of inter-firm (public) institutions.

Discussion

This study explores how institutional structures relate to new firm entrepreneurship and in particular, to export orientation with a specific focus on Asia. Data from 51 countries suggests that prevailing institutions play a role in inhibiting or facilitating export-oriented entrepreneurship among young firms. Specifically, our findings suggest that countries have higher proportions of export-oriented entrepreneurial activity when industrial relations are more flexible, training institutions are of high quality, and labor-employer relations are confrontational. However, the proportion of export-oriented new ventures is not affected by the quality of corporate governance and inter-firm (public) institutions. That export orientation is not affected by corporate governance may be because these emerging export-oriented ventures may be founded and funded by close-knit groups, such as family and ethnic minority business groups.

Differences in institutional environments generate differences in strategy across countries, including export-orientation of business activities. Furthermore, Asian countries are less likely than the other countries in our sample to have export-oriented entrepreneurs. Nevertheless, there is clear variation also between Asian countries. As seen in Figure 2, three Asian countries have the world's lowest rates of export-oriented entrepreneurial activity: Thailand, Kazakhstan and the Philippines. The tremendous variation is clear,

though New Zealand and Australia (two of the LMEs), Japan (a classic CME) and Singapore (a mixed market economy) deliver the highest shares of export-oriented entrepreneurship. Why might this be the case? Indeed, it is worth commenting on the unique endowments of these outliers.

The Japanese business environment is populated by keiretsus, families of companies with dense connections, often with one major company (e.g. Toyota) at the epicentre. Inter-firm cooperation and coordination takes place within the keiretsu. For example, a small parts supplier for Toyota in Japan might follow Toyota to the United States, setting up operations alongside an automobile manufacturing plant in Kentucky. At the individual level, employees in Japanese firms are encouraged to develop skills that meet firm or keiretsu needs. The long-standing employment contracts can result in focusing on venture-related skills for firms in these keiretsu groups.

Modern Australia is considered a classic LME economy, characterized by hierarchical mform diversified firms, strong emphasis on competition and antitrust, decentralized wages
and highly competitive labor markets (Parker, 2002). Indeed, the Australian government
has, for over a decade, pursued small business policy to encourage entrepreneurship,
including export-oriented programs such as Export Market Development Grants (Parker,
2002; Austrade, 2008). Australia's market relations approach to small business policy is
consistent with the institutions of competitive business systems (Parker, 2002) and has
resulted in dynamic business outcomes.

As illustrated in most of the analyses, Singapore has sample-leading institutions in terms of lack of corruption, highly flexible wages and cooperative employee relations, excellent math/science and and efficacious corporate governance. Singapore has long-dominated the region's high end manufacturing and illustrates a path dependent trajectory, particularly in the electronics industry.

Despite the country-variations in export-oriented entrepreneurial activity and institutional structures, we do find some overall patterns across all countries for the impact of institutions on both export orientation in general and on high export. For example, the findings highlight the importance of high quality vocational education and training systems for promoting export-oriented entrepreneurship. The Philippines score rather low on the quality of vocational education and training, but Indonesia, Kazachstan, China and Turkey also lag behind on this index. The results also confirm that wage compensation structures can enable or constrain export-oriented entrepreneurship. In particular, when countries have a system in which wages are set by individual companies - as opposed to central bargaining - this benefits export-oriented entrepreneurship. The Philippines and Indonesia stand out as countries with central bargaining systems. Above we outlined a number of reasons for why flexible systems may favour export activity, i.e. that in such a flexible system employees are likely to have a higher incentive to be productive (since they can be rewarded in terms of higher wages) and that business owners have more freedom to adjust wages to different competitive environments. Compared to central bargaining environments, a new venture in a flexible wage system environment is likely to be surrounded by productive, highly competitive firms and may need to be extremely efficient, including export behaviour.

Returning to the full picture of export-oriented entrepreneurial activity in Figure 2, what might be suggested for countries like Thailand, Kazakhstan and the Philippines with some of the lowest GDPPCs and export-oriented entrepreneurial activity rates in the world? It is tempting to suggest the revision of particular institutions to those that are more conducive to export-oriented entrepreneurship and also economic development. While public policy is certainly an aspect of the five institutional VOC pillars, existing institutions also constitute a limitation on policy as institutions are path dependent (Parker, 2002). Government policies that are too ambitious and completely incompatible with the institutional environment will not succeed.

We acknowledge several limitations of our study. First, we examine only a limited range of data for each of the five national institutional factors and future studies could seek to incorporate additional proxies for the institutional spheres of VOC. However, as much VOC literature is limited to theorizing about possible impacts, we believe our cross-country comparative study is a useful extension in that we gather and report actual relationships in data from a large set of Asian and non-Asian countries. Although we examine many institutions and included relevant controls in our regressions, there may be other factors such as the extent of national security, military regimes, venture capital, information-hoarding culture, fear of failure, family business, Confucianism and information asymmetry which may be important for explaining export, particularly in Asia (e.g. Ahlstrom et al., 2004; Begley & Tan, 2001; Carney & Gedajlovic, 2000; Chung, Shepard & Dollinger, 1989; Haggard, 2004; Steier, 2008/9, Yeung, 2002).

Conclusions and Implications

In conclusion, our study suggests that prevailing institutional structures influence the proportion of export-oriented entrepreneurial activity in Asia and elsewhere in the world. In accordance with VOC we find that national institutions affect firm behaviour and in particular firm export. However, while VOC would predict that variety in national institutional set-ups can result in similar outcomes for firm behaviour among nations, our results suggests that a linear relationship exists between the quality of a country's institutions and new venture export (i.e. the relation is positive for industrial relations and education and negative for labor-employer relations). We acknowledge the possibility of a circuitous relationship here- that exports help build institutional environments. Furthermore, institutions are highly embedded and there are interrelationships among institutional structures. Export-oriented activities may be concentrated in certain sectors such as electronics in Singapore and software development in India.

Firms and national institutional path dependencies shape Asian entrepreneurs' abilities to seize international market opportunities. As new ventures seek international markets, they may grow into large multinationals. This transition is part of the ever-changing landscape of institutional factors. Indeed, firms and institutional change are co-evolutionary.

Our study suggests a number of directions for future research. First, as shown in Figure 3, there are heterogeneous sets of institutions that are related to export-oriented entrepreneurial activity. Future research could explore the complementarity of sets of institutions. A second strand of enquiry could examine other key, but oft-overlooked institutions in Asia such as familial capitalism (Steier, 2008/9). Third, further research of a

longitudinal nature could examine the change in varieties of capitalism and exportoriented entrepreneurial activity over time. For example, it could be interesting to explore the exact channels by which flexible wage structures might favour export-oriented entrepreneurial activity. The eight 'emerging' countries in the present study may be particularly susceptible to vast changes in the immediate future. Furthermore, as Peng (2003) suggests, these changes may enhance new firms' market-focused competitive strategies and reduce incumbent firms' ability to operate from traditionally relational strategies. Fourth, there are obvious extensions to examine other Asian countries and certain populations. One potential line of enquiry lies in the extent and organization of ethnic Chinese populations in Asian countries. These minorities, while comprising a small percentage of Asian countries' populations outside China, nevertheless dominate the private firm sector (Dana, 2007). Although most institutional structures operate at the national level (Hall & Soskice, 2001), further studies could focus on city and regional level institutions. For example, agglomerations may play a role; regions with high levels of export-intensive industries are more likely to have higher endowments of resources which early-stage firms can access. There may also be city or regional differences such as special enterprise zones and science parks which are somewhat isolated from traditional national institutional environments (Karlsson, 2005). Studies could also be framed using the practice theory of entrepreneurship, considering individual and firm interpretations of the institutional environment. Outliers could also be researched. For example, at the firm level, there is anecdotal evidence from Hong Kong's VTech that a high-growth, globallyfocused firm can succeed by creating structures not generally found in Asia (Ahlstrom et al., 2004). Finally, extensions could be made to other types of entrepreneurial activity, such as the provision of informal and formal venture capital.

We also hope our findings are interpreted by public policy makers. We are not interested in policy to promote entrepreneurial activity in general, but more specifically new entrants with export potential. We believe that government policy must address a range of institutional policies and be well-coordinated and compatible with existing environments to be effective. Our findings suggest the importance of policy at multiple levels to encourage individuals who have the ability to start high-growth export-oriented firms, facilitate the growth of these firms, and create a supportive industry and national environment. These levels include the individual (e.g. math and science education in school), firm (flexible wages) and state (prevalence of foreign technology licensing, GDP per capita). It is also important to distinguish quantity and quality in policy directives. As shown in Table 2, in Asia, high levels of entrepreneurial activity are not correlated with high levels of export-oriented entrepreneurial activity. Targeting quantity, rather than quality, may be counterproductive (van Stel & Storey, 2004).

References

- Acs, Z.J., & Audretsch, D.B. 2000. Innovation and small firms. Cambridge: MIT Press.
- Acs, Z., O'Gorman, C., Szerb, L., & Terjesen, S. 2007. Could the Irish Miracle be repeated in Hungary?, *Small Business Economics*, 28(2/3): 123-142.
- Acs, Z., & Terjesen, S. 2007. Born Local: Two Views of Internationalization. Working paper, Academy of Management.
- Ahlstrom, D., Young, M.N., Chan, E.S., & Bruton, G.D. 2004. Facing Constraints to Growth? Overseas Chinese Entrepreneurs and Traditional Business Practices in East Asia. *Asia Pacific Journal of Management*, 21:263-285.
- Allen, M. 2004. The VOC paradigm: not enough variety? *Socio-economic Review*, 2: 87-108
- Andriesse, E., & van Westen, G. 2007. Comparative Institutional advantages along the Thai-Malaysian border. Working paper at the APJM conference, Brisbane.
- Austrade. 2008. Review of Export Policies and Programs. Issue paper.
- Autio, E. 2007. Global Entrepreneurship Monitor (GEM) High-expectation entrepreneurship, London Business School and Babson College.
- Autio, E., & Acs, Z. 2008. Individual and Country-Level Determinants of Entrepreneurial Growth Aspirations. Working paper, GEM Research Conference, Washington, D.C.
- Autio, E., Sapienza, H.J., & Almeida, J.G. 2000. Effects of age at entry, knowledge intensity, and imitability on international growth, *Academy of Management Journal*, 43(5): 909-924.
- Baker, T., Gedajlovic, E., & Lubatkin, M. 2005. A framework for comparing entrepreneurship processes across nations. *Journal of International Business Studies*, 36: 493-513.

- Baumol, W. 1990. Entrepreneurship: Productive, Unproductive and Destructive. *Journal of Political Economy*, 98(5): 893 921.
- Begley, T.M., & Tan, W.I. 2001. The Socio-Cultural Environment for Entrepreneurship:

 A Comparison Between East Asian and Anglo-Saxon Countries, *Journal of International Business Studies*, 32(3): 537-553.
- Bowen, H.P., & De Clercq, D. 2008. Institutional context and the allocation of entrepreneurial effort. *Journal of International Business Studies*, forthcoming.
- Carney, M. 1998. A Management Capacity Constraint? Obstacles to the Development of the Overseas Chinese Family Business. *Asia Pacific Journal of Management*, 15(2): 137-162.
- Carney, M. 2004. The Institutions of Industrial Restructuring in Southeast Asia. *Asia Pacific Journal of Management*, 21 (1-2): 171-188.
- Carney, M., & Gedajlovic, E. 2000. East Asian Financial Systems and the transition from investment-driven to innovation driven economic development. *International Journal of Innovation Management*, 4(3): 253-276.
- Carney, M., & Gedajlovic, E. 2003. Strategic Innovation and the Administrative Heritage of East Asian Chinese Family Business Groups. *Asia Pacific Journal of Management* 20:5-26.
- Chung, C.H., Shepard, J.M., & Dollinger, M.J. 1989. Max Weber Revisited: Some Lessons from East Asian Capitalistic Development. *Asia Pacific Journal of Management*, 6(2): 307-321.
- Clarke, S., Lee, C-H., & Li, Q. 2004. Collective Consultation and Industrial Relations in China. *British Journal of Industrial Relations*, 42(2): 235-254.
- Dana, L.P. 2007. Asian Models of Entrepreneurship. World Scientific.

- Davidsson, P. 1995. Culture, structure and regional levels of entrepreneurship.

 Entrepreneurship & Regional Development, 7: 41-62.
- Davidsson, P. 2004. Researching Entrepreneurship. Springer.
- Davidsson, P., & Honig, B. 2003. The Role of Social and Human Capital among Nascent Entrepreneurs. *Journal of Business Venturing*, 18: 301-331.
- De Clercq, D., Hessels, J., & Stel, A. van. 2008. Knowledge spillovers and new venture's export orientation. *Small Business Economics*, 31(3): forthcoming.
- Elam, A., & Terjesen, S. 2007. "Institutional Logics: Gender and Business Creation Across 28 Countries." Babson College Entrepreneurship Research Conference (BCERC) Foundations in Entrepreneurship Research.
- Fligstein, N. 2002. The Architecture of Markets: an economic sociology of twenty-first-century capitalist societies. Princeton University Press: Princeton and Oxford.
- Frenkel, S., & Kuruvilla, S. 2002. Logics of Action, globalization and changing employment relations in China, India, Malaysia and the Philippines. *Industrial and Labor Relations Review*, 55(3): 387-412.
- Gartner, W.B. 1988. Who is the Entrepreneur? Is the Wrong Question. *American Journal of Small Business*, 12(4): 11-32.
- Girma, S., Greenaway, D., & Kneller, R. 2004. Does Exporting Increase Productivity? A Microeconometric Analysis of Matched Firms. *Review of International Economics*, 12(5): 855-866.
- Haggard, S. 2004. Institutions and Growth in East Asia. *Studies in Comparative International Development*, 38(4): 53-81.
- Hall, P.A., & Soskice, D. 2001. Varieties of Capitalism. Oxford University Press.

- Hall, P.A., & Thelen, K. 2005. Institutional Change in Varieties of Capitalism. Working paper presented at the International Sociological Association.
- Hamilton, G.G., & Biggart, N.W. 1988. Market, Culture, and Authority: A Comparative Analysis of Management and Organization in the Far East. *American Journal of Sociology*, 94: S52-S94.
- Hawkins, D.I. 1993. New Business Entrepreneurship in the Japanese Economy, *Journal of Business Venturing*, 8: 137-150.
- Hessels, J., & Terjesen, S. 2009. SME Choice of Direct and Indirect Export Modes: Resource Dependency and Institutional Theory Perspectives. *Small Business Economics*, forthcoming.
- Hessels, S.J.A., & van Stel, A.J. 2007. Export Orientation among New Ventures and Economic Growth, ERIM (Erasmus Institute of Management) Report Series 2007-008.
- Johns, G. 2006. The essential impact of context on organizational behavior. *Academy of Management Review*, 31(2): 386-408.
- Karlsson, T. 2005. Business plans in new ventures: an institutional perspective. Jonkoping International Business School. Dissertation Series.
- Knowledge@wharton. 2007. At Home and Abroad, What Value Do Non-Resident Indians Bring to Multinational Corporations? 27 July.
- Kuruvilla, S. 1998. Linkages Between Industrialization Strategies and Industrial Relations/Human Resource Policies: Singapore, Malaysia, the Philippines, and India. *Industrial and Labor Relations Review*, 49: 635-657.
- La Porta, R., Lopez de Silanes, F., & Shleifer, A. 1999. Corporate Ownership Around the World, *Journal of Finance*, 54 (2): 471-517.

- Levie, J., & Autio, E. 2008. A Theoretical Grounding and Test of the GEM Model. *Small Business Economics*, 31(3): forthcoming.
- Lu, J.W., & Beamish, P.W. 2001. The Internationalization and. Performance of SMEs. Strategic Management Journal, 22 (6/7): 565-586.
- McAteer, M. 2007. Submission to Productivity Commission Study of Public Support for Science and Innovation in Australia. January 29.
- Meyer, K. 2006. Asian management research needs more self-confidence. *Asia Pacific Journal of Management*, 23(2): 119-137.
- North, D. 1990. *Institutions, Institutional Change and Economic Performance*.

 Cambridge: Cambridge University Press.
- Organisation for Economic Cooperation and Development (OECD). 2003.

 Entrepreneurship and Local Economic Development: Programme and Policy Recommendations.
- Parker, R. 2002. Coordination and Competition in Small Business Policy: A Comparative Analysis of Australia and Denmark. *Journal of Economic Issues*, XXXVI(4): 935-952.
- Peng, M.W. 2003. Institutional transitions and strategic choices. *Academy of Management Review*, 28(2): 275-296.
- Redding, G. 2005. The Institutions of Human Capital. INSEAD Working Paper 22.
- Reynolds, P. D., Bygrave, W., & Autio, E. 2004. *GEM 2003 Executive Report*: Babson College and London Business School.
- Reynolds, P., N. Bosma, E. Autio, S. Hunt, N., De Bono, I. Servais, P. Lopez Garcia and N. Chin. 2005. Global Entrepreneurship Monitor: Data Collection Design and Implementation 1998-2003. *Small Business Economics*, 24(3): 205-231.

- Ritchie, B. 2007. Is economic development probable? Labor and skills formation in state-coordinated liberal market economies. Working paper, APJM conference, Brisbane.
- Rugman. A.M. & Wright. R.W. 1999. Research in global strategic management: International entrepreneurship. Stamford. CT: JAI Press.
- Schumpeter, J.A. 1934. *The Theory of Economic Development*. Cambridge: Harvard University Press.
- Scott, W.R. 2005. Institutional Theory: Contributing to a Theoretical Research Paradigm. In Smith, K.G. & Hitt, M.A. *Great Minds in Management*. Oxford: Oxford University Press, p. 460-484.
- Shorrock, A. 2008. Opening Address. United Nations University-WIDER Conference on Entrepreneurship and Economic Development. Helsinki.
- Steier, L.P. 2008/9. Familial Capitalism in Global Institutional Contexts: Implications for Corporate Governance and Entrepreneurship in Asia. *Asia Pacific Journal of Management*, forthcoming.
- Stel, A. van, & Storey, D. 2004. The Link Between Firm Births and Job Creation: Is there a Upas Tree Effect?. *Regional Studies*, 38(8): 893-909.
- Storey, D., & Tether, B. 1998. Public Policy measures to support new technology-based firms in the European Union. *Research Policy*, 26: 1037-1057.
- Streeck, W., & Yamamura, K. 2001. *The Origins of Nonliberal Capitalism: Germany and Japan*. Ithaca and London: Cornell University Press.
- Szerb, L., Terjesen, S., & Rappai, G. 2007. Seeding New Ventures: Green Thumbs not Fertile Fields—Individual and Environmental Drivers of Informal Investment. *Venture Capital*, 9(4): 1-27.

- Taylor, M.Z. 2004. Empirical Evidence against Varieties of Capitalism's Theory of Technological Innovation. *International Organization*, 58 (Summer): 601-631.
- Terjesen, S., O'Gorman, C., & Acs, Z. 2008. Intermediated Internationalization: Evidence from the Software Industry in Ireland and India. *Entrepreneurship & Regional Development*, 20(1): 89-109.
- The Economist. 2002. Science and Technology: Biotech's yin and yang; Chinese biotechnology. December 14. 365(8303): 87.
- Wennekers, A.R.M., & Thurik, A.R. 1999. Linking Entrepreneurship and Economic Growth. *Small Business Economics*, 13 (1): 27-55.
- Whitley, R. 1998. Internationalization and Varieties of Capitalism: the limited effects of cross-national coordination of economic activities on the nature of business systems. *Review of International Political Economy*, 5(3): 445-481.
- Whitley, R. 1999. *Divergent capitalism: the social structure and change of business systems*. Oxford: Oxford University Press.
- World Economic Forum. 2007. Global Competitiveness Report 2005/2006.
- Yang, X., & Terjesen, S. 2007. In Search of Confidence: Context, Collaboration, and Constraints. *Asia Pacific Journal of Management*, 24(4): 497-507.
- Yeung, H.W.-C. 2002. Entrepreneurship in international business: An institutional perspective. *Asia Pacific Journal of Management*, 19(1):26-61.
- Zacharakis, A. 1997. Entrepreneurial entry into foreign markets: A transaction costs perspective, *Entrepreneurship Theory & Practice*, 21, spring: 23-39.

Table 1: Institution Variables: Measurement and Source

Table 1: Institution Variables: Measurement and Source Massurement Source (Veer)						
	Measurement	Source (Year)				
7	Dependent Variables (TD +)	GT3.6.00.5.5				
Export Oriented Entr. Activity	% of total population of entrepreneurs (TEA) who report that 1-100% of product/service is for overseas customer	GEM, 2005-7				
Substantial Export	% of total population of entrepreneurs (TEA) who report that	GEM, 2005-6				
Oriented	26-100% of product/service is for overseas customer	,				
Entr. Activity						
	Independent Variables					
Industrial Relations	"Wages in your country are 1=set by a centralized bargaining	EOS, WEF, GCR				
	process; 7=up to each individual company."	2005-6				
Vocational Training	"Math and science education in your country's schools 1=lag	EOS, WEF, GCR				
& Education	far behind most other countries; 7=are among the best in the world"	2005-6				
Corporate	"Corporate governance by investors and boards of directors	EOS, WEF, GCR				
Governance	in your country is characterized by 1=management has little	2005-6				
	accountability; 7=investors and boards exert strong					
	supervision of management decisions"					
Inter-firm Relations	Index of the following: Independence of the Judiciary, Fair	EOS, WEF, GCR				
	bidding on public contracts, impact of organized crime on	2005-6,				
	business; Perception of existence of bribery and corruption	·				
	within the economy					
Employee Relations	"Cooperation in labor-employer relations in your country are	EOS, WEF, GCR				
	1=generally confrontational; 7=generally cooperative"	2005-6				
	Controls					
GDP per capita	Cross Domestic Product per capita in US Dollars, measured	WEF, GCR 2005-6				
	at Purchasing Power Parity 2004					
Real Exchange rate	Real effective exchange rate 2004 relative to the 1997-2003	WEF, GCR 2005-6				
	average					
Inflation	Percentage change in consumer price index, 2004	WEF, GCR 2005-6				
Firm-level	"Companies in your country are 1=not able to absorb new	EOS of WEF,				
technology	technology, 7=aggressive in absorbing new technology"	WCY 2005-6				
absorption						
Prevalence of trade	"In your country, tariff and nontariff barriers significantly	EOS, WEF, WCY				
barriers	reduce the ability of imported goods to compete in the	2005-6				
	domestic market (1=strongly agree, 7=strongly disagree)"					
FDI and technology	"Foreign direct investment (FDI) in your country 1=brings	EOS, WEF, WCY				
transfer	little new technology, 7=an important source of new	2005-6				
	technology"	2003 0				
Prevalence of	"In your country, licensing foreign technology is	EOS, WEF, WCY				
foreign technology	1=uncommon, 7=a common means of acquiring new	2005-6				
licensing	technology"					
Asia country	1= Asian country (Australia, China, Hong Kong, India,					
dummy	Indonesia, Kazakhstan, Malaysia, Philippines, Singapore,					
	Thailand and Turkey); 0=other					
Year dummy	1= 2007; 0=other					

Table 2: Entrepreneurship in Asia: TEA and shares of Export Orientation

	Total Entrepreneuri al Activity (TEA), % of adult	Export- oriented Entrepreneurs hip, % within TEA	Export- oriented Entrepreneurs hip, % of adult	Substantial Export- oriented Entrepreneurs hip, % within	Substantial Export-oriented Entrepreneursh ip, % of adult population
Australia	population 11.9	48.3	population 5.7	TEA 13.0	1.6
China	16.2	39.8	6.4	5.2	.8
India	10.4	38.8	4.0	16.5	1.7
Indonesia	19.3	22.1	4.3	16.9	3.3
Japan	2.9	67.9	2.0	0	0
Kazakhstan	9.36	27.2	2.5	8.3	.8
Malaysia	11.1	42.4	4.7	9.2	1.0
New Zealand	17.6	61.9	10.9	10.5	1.8
Philippines	20.4	15.0	3.1	2.5	.5
Singapore	4.9	77.5	3.8	34.8	1.7
Thailand	15.2	2.7	0.4	1.2	.2
Turkey	6.1	38.8	2.4	17.4	1.1

Table 3: Correlations

Table 5: Correlations													
	1	2	3	4	5	9	7	8	6	10	11	12	13
1. Export (1-100%)													
2. Substantial export (26-100%)	0.707												
3. GDP per capita	0.578	0.421											
4. Exchange rate	0.329	0.217	0.337										
5. Inflation rate	-0.258	-0.227	0.442	-0.179									
6. Prevalence of trade barriers	0.398	0.442	0.533	0.409	-0.503								
7. FDI and technology transfer	-0.073	-0.001	-0.073	0.002	-0.030	0.158							
8. Prevalence of foreign technology licensing	0.376	0.339	0.512	0.266	-0.463 **	0.547	0.386						
9. Firm-level technology absorption	0.418	0.264	0.665	0.294	** 69E'0-	0.454	0.143	0.682					
10. Industrial relations	0.118	860.0	0.538	0.114	-0.260	0.283	0.127	0.456	089 [*]				
11. Employee relations	0.057	0.030	0.318	-0.123	0.142	-0.198	0.228	-0.120	-0.031	0.064			
12. Vocational education & training	0.452	0.397	0.447	0.447	-0.351	0.465	0.029	0.324	0.490	0.291	980.0-		
13. Corporate governance	0.335	0.198	0.334	0.334	-0.496 **	0.509	0.194	0.547	** 689 [*]	0.555	-0.156	0.406	
14. Inter-firm relations	0.376	0.208	0.727	0.218	-0.511	0.565	0.080	0.528	0.683	0.691	-0.073	0.314	0.685
Mean	46.47	16.81	19.35	-2.37	4.46	4.95	4.85	4.82	5.00	4.74	4.73	4.48	4.90
SD	22.27	10.00	11.37	13.67	6.34	0.76	0.59	0.61	0.73	1.05	0.75	0.98	0.59
	83	83	83	83	83	83	83	83	83	83	83	83	83
** C1. C2. C3. C1. * C1. C4. C4. C4. C4. C4. C4. C4. C4. C4. C4	3000	200/5											

** Significant at p<0.01; * Significant at p<0.05

Table 4: Regression results

Table 4: Regression results		Export	DV: Substa	ntial export
	Model 1	Model 2	Model 3	Model 4
Constant	6.270	-3.591	-8.120	-12.134
	(0.232)	(-0.137)	(-0.620)	(-0.857)
GDP per capita	0.699*	1.127**	0.236	0.429**
	(2.149)	(3.804)	(1.493)	(2.682)
Exchange rate	0.193	0.049	0.007	-0.056
	(1.155)	(0.345)	(0.082)	(-0.731)
Inflation rate	0.203	0.227	0.121	0.008
	(0.531)	(0.648)	(0.624)	(0.043)
Year dummy 2007	-2.025	-4.352	1.370	0.338
	(-0.486)	(-1.292)	(0.678)	(0.185)
Prevalence of trade	1.981	-0.310	3.840*	3.886*
barriers	(0.528)	(-0.096)	(2.108)	(2.233)
FDI and technology	-4.598	-6.226	-1.481	-2.081
transfer	(-1.126)	(-1.786)	(-0.747)	(-1.104)
Prevalence of foreign	7.224	13.954**	4.386	7.177**
technology licensing	(1.233)	(2.830)	(1.542)	(2.692)
Firm-level technology	1.271	4.083	-2.702	-1.588
absorption	(0.268)	(0.887)	(-1.172)	(-0.638)
Asian country dummy	-6.741	-14.958**	-1.339	-6.672**
	(-1.056)	(-2.582)	(-0.432)	(-2.130)
VOC variables				
Employee relations:		-11.435**		-0.391
cooperative		(-3.223)		(-0.204)
Industrial relations:		8.833**		3.330**
flexible wages		(4.873)		(3.398)
Vocational training &		6.661**		2.853*
education: math and		(2.899)		(2.297)
science				
Corporate Governance:		-10.171		-4.973
efficacious boards		(-1.979)		-1.790
Inter-firm relations: Fair		1.808		-3.283
bidding, transparency		(0.509)		(-1.709)
R2 (adjusted)	0.308	0.565	0.191	0.369
Obs	83	83	83	83

^{**} Significant at p<0.01; * Significant at p<0.05; t-values between parentheses.

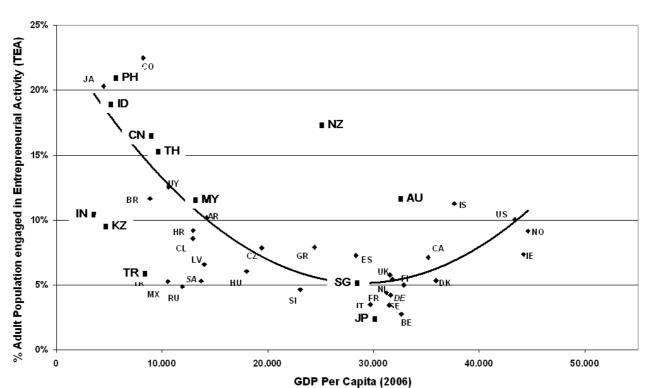
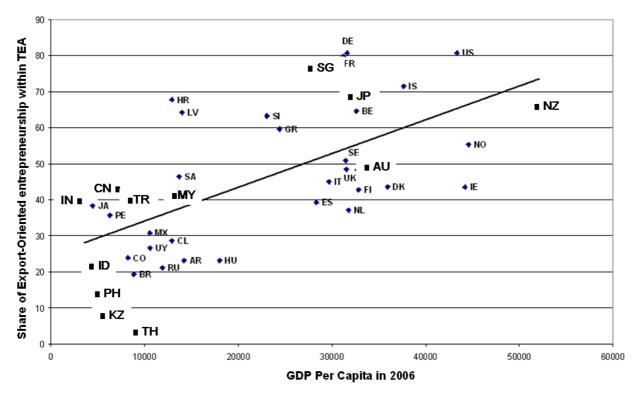


Figure 1: Total Entrepreneurial Activity and Economic Development

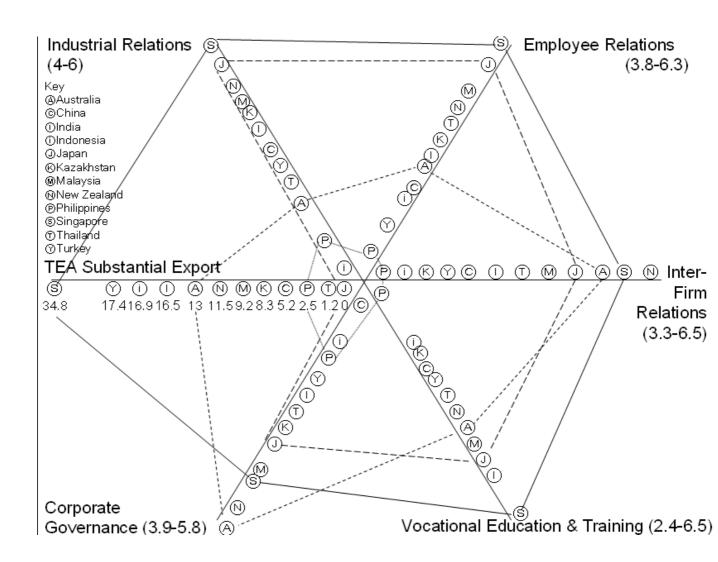
Note: Asian countries noted with larger text and bullet points; Fitted polynomial (2nd order). Source: GEM, WEF

Figure 2: Export-oriented Entrepreneurial Activity and Economic Development



Note: Asian countries noted with larger text and bullet points; Fitted polynomial (2nd order). Source: GEM, WEF.

Figure 3: Export-Oriented Entrepreneurship and VOC Institutions



Note: Graphical depiction of Australia, Japan, Philippines and Singapore; Source: GEM, WEF